## Te Pā Tāhuna

Find Your Way Home





**NGĀI TAHU** Property




# Te Pā Tāhuna's Purpose

## Grey-blue

Represents fleeting patterns in moving water, hints of the past and footsteps that have gone before.

Blue, red and greyblue Symbolises bringing together the footsteps of those that have come before, and those who are here now.



#### Pathway

The continuation of the pathway represents that which is still to come, still to be written.

#### Green

Represents pounamu this sits at the top of the pathway, at the beginning of the narrative. Pounamu is an ancient stone, a taonga.

#### Red and grey-blue

Represents the heart and Tuwiriroa's love for his daughter Häkitekura. The grey-blue talks about the deep waters of Whakatipu Waimaori where Hakitekura swam.





## HISTORY OF THE LAND









SAWMILL & LANDFILL

Circa. 1960

WAKATIPU HIGH SCHOOL

Circa. 1980

#### DEVELOPMENT

2019 - Demolition of School

2021 - Civil Construction


2021 - Vertical Construction

#### FIRST RESIDENTS


Civil Works Complete

Superlot 6 Apartment Building Complete













# Whakanoa Site Blessing





# Downer's Scope

Site Clearance

**Earthworks** 

3 Waters

Services

Roading and Footpath Construction

























### Successes


Value engineering solution to allow vertical construction to commence on time

Eliminating discharge of stormwater off-site

Recycling materials from demolition and Skyline rock







## Challenges

#### **Ground Conditions**

Commitment to KiwiBuild limits potential revenue for Client

Master Plan changes during construction

Resourcing/Covid

**Cost Escalations** 









Learnings

Importance of investigation works

Contingency is key

Maintain focus on common goals



Any Questions?



